



HIGH-TEMPERATURE OEM PRESSURE TRANSDUCER

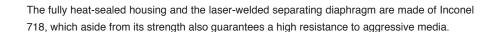
Series 7 LI

200 °C / 200...1000 BAR

The Series 7 LI OEM pressure transducers, Ø 15 mm, are designed for high-pressure and high-temperature applications.

Robust and corrosion-resistant

A high-sensitivity piezoresistive silicon chip is built in as the pressure-sensing element. Pressure is transmitted via an oil filling. The upstream separating diaphragm completely isolates the pressure chip from the medium to be measured.



High sensitivity

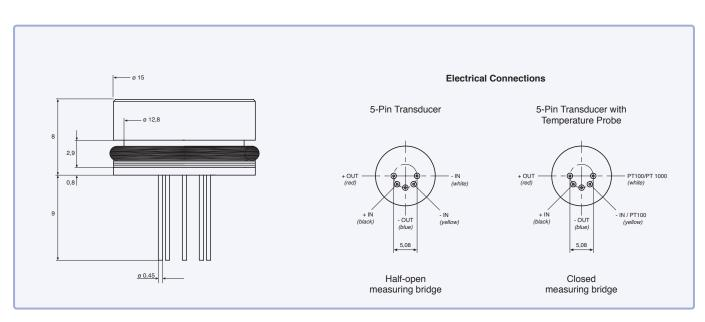
Thanks to the piezoresistive technology, the typical full signal output for all available measuring ranges is 150 mV with a constant current supply of 1 mA.

Flexible use

The absolute pressure transducers are available in four nominal measuring ranges from 200 to 1000 bar, with a maximum permissible operating temperature of 200 °C. The transducer may optionally be provided with an integrated PT100 or PT1000 temperature probe, making independent temperature detection possible.

Quality

Each pressure transducer is carefully tested for pressure and temperature properties, and is supplied together with an individual calibration sheet setting out its characteristic values and the results of all tests carried out. Special testing programmes can be carried out on request. For high-precision compensation, a mathematical model can be established over the desired pressure and temperature range.



KELLER AG für Druckmesstechnik CH-8404 Winterthur

+41 52 235 25 25info@keller-druck.com

KELLER Ges. für Druckmesstechnik mbH

DE-79798 Jestetten \$\&\ +49 7745 9214 0

Edition 06/2016

Subject to alterations
Companies approved to ISO 9001

www.keller-druck.com





Specifications

	Pressure Ranges (FS)					
PA-7 LI / PAA-7 LI	200	400	600	1000	bar	
Overpressure	300	600	900	1100	bar	
	PAA: Absolute. Zero at vacuum		PA: Absolute. Z	ero at 1 bar		

	FAA. Absolute. Zelo at vacuum FA. Absolute.			
Output Signal @ Supply 1 mA	150 mV typ.			
Bridge Resistance @ 25 °C	$3.5 \text{ k}\Omega$ ± 20%			
Constant Current Supply	0,51,5 mA			
Isolation @ 500 VDC	100 ΜΩ			
Compensated Range	20200 °C ⁽¹⁾			
Storage-/Operating Temperature	-40200 °C			
Vibration (20 to 5000 Hz)	20 g			
Endurance @ 25 °C	> 10 million FS cycles			
Housing and Diaphragm	Inconel 718			
Seal Ring	Viton® (-20200 °C) $^{(1)}$, Ø 12 x 1,5 mm			
Support Ring	Arlon®, Ø 15 x 12,8 x 0,75 mm			
Oil Filling	Silicone oil (1)			
Weight	≤ 9,2 g			
Dead Volume Change @ 25 °C	< 0,1 mm ³ / FS			
Accuracy (2) typ.	0,5 %FS ⁽¹⁾			

Accuracy (2) typ.	0,5 %FS ⁽¹⁾
Temperature Coefficient	20200 °C
- Zero max.	0,015 %FS/°C
- Sensitivity typ. (3)	0,03 %/°C up to 100 °C
	0,06 %/°C up to 200 °C
Long Term Stability typ.	0,75 mV

The sensor characteristics may be influenced by installation conditions. Please follow the installation instructions on our product-specific web pages.

Options

- Other pressure ranges between 200 and 1000 bar
- Higher pressure ranges on project basis
- Mathematical modelling over desired pressure and temperature range
- Integrated PT100 / PT1000 temperature probe
- Screw-in housing
- Mathematical modelling: See data sheet Series 30 X

(b) Temp	© Zero [mV]	^(d) +1000 [mV]	(e) Comp [mV]	^(f) dZero
20.0	-1.6	-4.3	-1.6	0.0
50.0	-1.6	-4.8	-1.6	0.0
80.0 119.9	-1.6 -1.7	-5.3 -6.2	-1.6 -1.7	0.0 -0.0
149.7	-1.7 -1.7	-6.2 -7.0	-1.7 -1.7	-0.0
179.4	-1.4	-7.6	-1.4	0.2
199.3	-0.5	-7.2	-0.5	1.2
COMP ZERO SENS	R1 / R2 open ^(g) -1.6 mV ^(h) 0.155 mV/bar at		R4 = 0.0 Ohm ^(g) P_atm 965 mbar ⁽ⁱ⁾ . 000 mA ^(j)	
LIN.			(m) Lnorm	(n) Lbfs
(k) [bar]	(1)	[mV]	[%Fs]	[%Fs
0.000 250.000		0.0 38.4	0.00 -0.24	0.20 -0.10
500.000		77.1	-0.27	-0.10
750.000	1	16.1	-0.11	-0.11
1000.000	1	55.4	0.27	0.20
Long Term Lot C28/64/ Test 500 Vo	/22 ^(p) olt ok ^(q)	(^(o)		
Supply 1.0	UU MA (1)		LAB6.	

Each sensor is delivered with a calibration sheet with the following data:

- Type (PA-7 LI) and range (1000 bar) of pressure sensor Test temperatures

- lest temperatures Uncompensated zero offset in mV Zero offset values, in mV, with resistance R1 (+) or R2 (-), in k Ω (for factory computation only) Zero offset, in mV, with calculated compensation resistors Temp. zero error, in mV, with compensation resistors Compensation resistor values R1 / R2 and R3 / R4

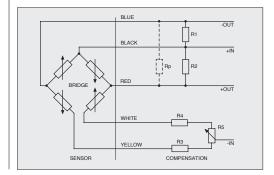
- Offset with compensation resistors R1/ R2 and R3 / R4 fitted (fine adjustment of zero with R5 potentiometer)
 Ambient pressure, zero reference for absolute sensors < 20 bar

- Sensitivity of pressure sensor
 Pressure test points
 Signal at pressure test points
 Linearity (best straight line through zero)
 Linearity (best straight line)
 Results of long term stability

- Voltage insulation test
 Excitation (constant current)
 Date of test ------Test equipment

Remarks:

- The indicated specifications only apply for constant current supply. The sensor should be excited between 0,5 and 1,5 mA. The output voltage is
- sensor should be excited between U,5 and 1,5 mA. The output voltage is proportional to the current supply (excitation). If exposed to extreme temperatures, the compensation resistors should have a temperature coefficient of <50 pm/°C. Note: Sensor and resistors can be exposed to different temperatures. The sensors may be ordered with integrated compensation resistors (surpharea).
- (surcharge).



⁽¹⁾ Others on request.

⁽²⁾ Including linearity, hysteresis and repeatability. Linearity calculated as best straight line through zero. Note: Generally, accuraand overload is improved by factor of 2 to 4 if the sensor is used in the range of 0...50 %FS.

⁽³⁾ On request, a maximal TC Sensitivity can be guaranteed or the value for the compensation resistor (Rp) can be indicated.